## Widecombe-in-the-Moor Primary (URN: 136563)

This is a new academy which opened on 1 April 2011. Go to <u>Widecombe-in-the-Moor Primary</u> for the previous record.

# Key stage 2

This is provisional data for 2018/19. CLA data is not currently available, so we are not publishing breakdowns of data such as disadvantaged which appeared previously. This information will be included in the revised release.

Also, any amendments made to this school's data will be reflected when we re-publish the data in a few months. National and local authority benchmarks may also change. Until these changes take effect, you may see differences between data on ASP and Compare school and college performance.

#### Progress in reading, writing and maths

Reading

Number of pupils = 6

Writing Number of pupils = 6

Pupils with adjusted scores = 0

Pupils with adjusted scores = 0

Average 4.28

Confidence interval -0.6 to 9.2

Average	1.51

Confidence interval -3.0 to 6.1

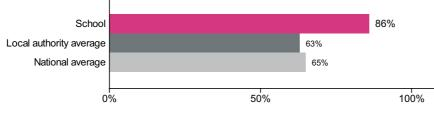
Confidence interval -2.6 to 6.0			
	Average 1.69		
Pupils with adjusted scores = 0			
Number of pupils = 6			

Maths

## Reading, writing and maths combined

Percentage of pupils achieving the expected standard or higher

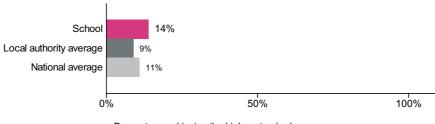
Number of pupils = 7



Percentage achieving the expected standard or higher

#### Percentage of pupils achieving the higher standard

Number of pupils = 7

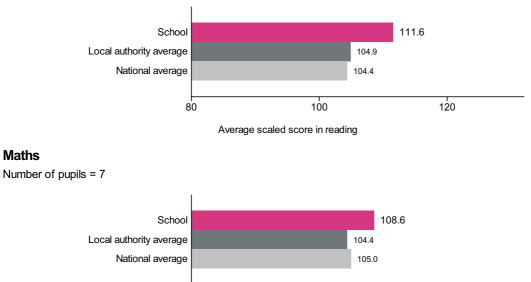


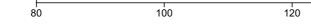
## Average scaled score in:

Reading

Maths

Number of pupils = 7





Average scaled score in maths